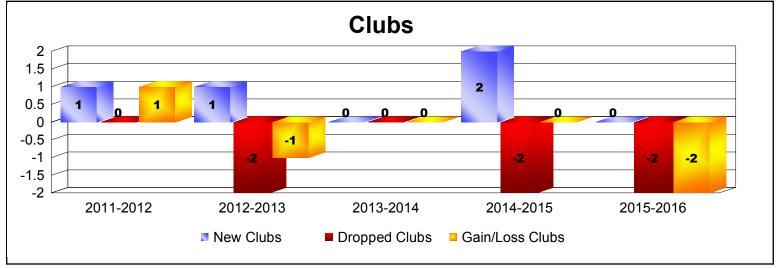
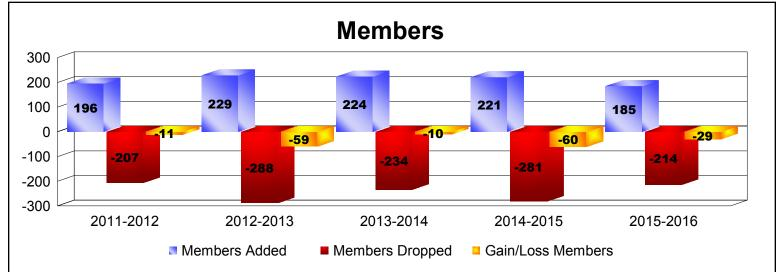
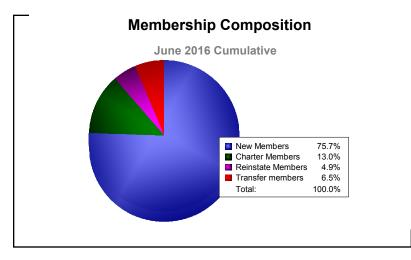
District 4 C5

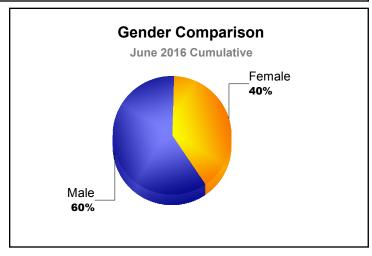
As of June 2016 Cumulative

Year	New Clubs	Dropped Clubs	Gain/ Loss Clubs	New Members	Charter Members	Reinstate Members	Transfer Members	Total Member Added	Total Members Dropped	Gain/ Loss Members
2011-2012	1	0	1	124	44	15	13	196	-207	-11
2012-2013	1	-2	-1	158	42	16	13	229	-288	-59
2013-2014	0	0	0	198	0	12	14	224	-234	-10
2014-2015	2	-2	0	153	45	10	13	221	-281	-60
2015-2016	0	-2	-2	140	24	9	12	185	-214	-29
Average	1	-1	0	155	31	12	13	211	-245	-34









MBR0065 Page 1 of 1 9/15/2016 10:41:01AM